

minoli

PREVIEW 2022

Boost Stone

Boost Natural

Aplomb

3D Carve

THE SURFACE WITHIN™



STONE LOOK

Boost Natural


CONCRETE LOOK

Aplomb

NATURAL & 3D LOOK


3D Carve

3D LOOK















Bathtub Area: Boost Stone Mosaico Cube Cold - 30/30 | Floor: Boost Stone Smoke Matt - 120/120




















Rectified Porcelain













		White	Pearl	Grey	Smoke	Tarmac
120/278	6 mm	Matt	Matt	Matt	Matt	Matt
120/120	9 mm	Matt	Matt	Matt	Matt	Matt
60/120	9 mm	Matt + Grip				
60/60	9 mm	Matt	Matt	Matt	Matt	Matt
30/60	9 mm	Matt + Grip				
Outdoor						
120/120	20 mm	Textured		Textured	Textured	Textured
60/120	20 mm	Textured		Textured	Textured	Textured
60/60	20 mm	Textured		Textured	Textured	Textured

lvory	Cream	Clay	Taupe	Tobacco
Matt	Matt	Matt	Matt	Matt
Matt	Matt	Matt	Matt	Matt
Matt + Grip				
Matt	Matt	Matt	Matt	Matt
Matt + Grip				
	Textured	Textured		
	Textured	Textured		
	Textured	Textured		



Porcelain









Cold Colours: Smoke, Grey, Pearl & White



30/30 (9 mm)

Laying Patterns



Boost Stone Carpet 1



Boost Stone Fixed



Boost Stone Carpet 2



Boost Stone Mosaico Cube Warm 30/30 (9 mm)

Laying Patterns



Boost Stone Carpet 1



Boost Stone Fixed



Boost Stone Carpet 2



21

Porcelain













Boost Stone White Mosaico Matt 30/30 (9 mm)



Boost Stone Pearl Mosaico Matt 30/30 (9 mm)



Boost Stone Grey Mosaico Matt 30/30 (9 mm)



Boost Stone Smoke Mosaico Matt 30/30 (9 mm)



Boost Stone Tarmac Mosaico Matt 30/30 (9 mm)



Boost Stone Ivory Mosaico Matt 30/30 (9 mm)



Boost Stone Cream Mosaico Matt 30/30 (9 mm)



Boost Stone Clay Mosaico Matt 30/30 (9 mm)



Boost Stone Taupe Mosaico Matt 30/30 (9 mm)



Boost Stone Tobacco Mosaico Matt 30/30 (9 mm)



Boost Stone White Mosaico Brick 30/60 (9 mm)



Boost Stone Pearl Mosaico Brick 30/60 (9 mm)



Boost Stone Grey Mosaico Brick 30/60 (9 mm)



Boost Stone Smoke Mosaico Brick 30/60 (9 mm)



Boost Stone Tarmac Mosaico Brick 30/60 (9 mm)



Boost Stone White Mosaico Hex 25/28.5 (9 mm)



Boost Stone Pearl 25/28.5 (9 mm)



Boost Stone Grey Mosaico Hex 25/28.5 (9 mm)



Boost Stone Smoke Mosaico Hex 25/28.5 (9 mm)



Boost Stone Tarmac Mosaico Hex 25/28.5 (9 mm)



Boost Stone Ivory Mosaico Brick 30/60 (9 mm)



Boost Stone Cream 30/60 (9 mm)



Boost Stone Clay Mosaico Brick 30/60 (9 mm)



Boost Stone Taupe Mosaico Brick 30/60 (9 mm)



30/60 (9 mm)

23



Boost Stone Ivory Mosaico Hex 25/28.5 (9 mm)



Boost Stone Cream Mosaico Hex 25/28.5 (9 mm)



Boost Stone Clay Mosaico Hex 25/28.5 (9 mm)



Boost Stone Taupe Mosaico Hex 25/28.5 (9 mm)



Boost Stone Tobacco Mosaico Hex 25/28.5 (9 mm)

Boost Natural




























Boost Natural

Rectified Porcelain

6 mm

9 mm

9 mm

9 mm

20 mm

20 mm

120/278

120/120

60/120

60/60

30/60

120/120

60/60



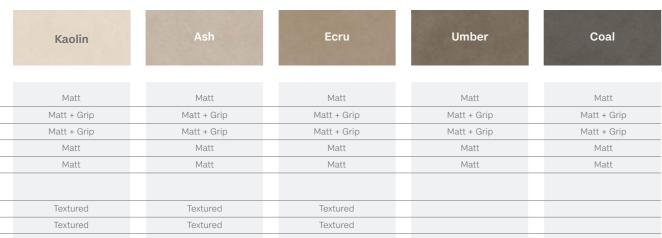
















Boost Natural

Porcelain









White Body Ceramic



43



Boost Natural Kaolin Mosaico Rhombus Matt 36.7/33.8 (9 mm)



Boost Natural Ash Mosaico Rhombus Matt 36.7/33.8 (9 mm)



Boost Natural Ecru Mosaico Rhombus Matt 36.7/33.8 (9 mm)



Boost Natural Umber Mosaico Rhombus Matt 36.7/33.8 (9 mm)



Boost Natural Kaolin Mosaico Piano Matt 50/40.5 (9 mm)



Boost Natural Ash Mosaico Piano Matt 50/40.5 (9 mm)



Boost Natural Ecru Mosaico Piano Matt 50/40.5 (9 mm)



Boost Natural Coal Mosaico Rhombus Matt 36.7/33.8 (9 mm)



Boost Natural Cobalt Mosaico Rhombus Matt 36.7/33.8 (9 mm)



Boost Natural Coral Mosaico Rhombus Matt 36.7/33.8 (9 mm)



Boost Natural Kaolin Mosaico Piano Mix Matt 50/40.5 (9 mm)



Boost Natural Ash Mosaico Piano Mix Matt 50/40.5 (9 mm)



Mosaico Piano Mix Matt
50/40.5 (9 mm)





Boost Natural Kaolin Mosaico Trace Mix Matt 30/29.2 (9 mm)



Boost Natural Ash Mosaico Trace Mix Matt 30/29.2 (9 mm)



Boost Natural Ecru Mosaico Trace Mix Matt 30/29.2 (9 mm)

Boost World

Size + Thickness		Boost				Boost Pro				
		White	Pearl	Grey	Smoke	Tarmac	lvory	Cream	Clay	Taupe
160/320	6 mm	Matt		Matt	Matt	Matt			Matt	Matt
160/160	6 mm	Matt		Matt	Matt	Matt			Matt	Matt
120/278	6 mm	Matt								
120/240	9 mm	Matt								
120/120	6 mm	Matt								
120/120	9 mm	Matt + Grip								
75/150	9 mm	Matt								
60/120	9 mm	Matt								
75/75	9 mm	Matt								
37.5/75	9 mm	Matt								
60/60	9 mm	Matt								
30/60	9 mm	Matt								
Outdoor										
120/240	20 mm	Textured		Textured						
120/120	20 mm	Textured		Textured	Textured	Textured		Textured	Textured	Textured
60/120	20 mm	Textured		Textured	Textured	Textured		Textured	Textured	Textured
90/90	20 mm	Textured		Textured	Textured	Textured		Textured	Textured	Textured
60/60	20 mm	Textured		Textured	Textured	Textured		Textured	Textured	Textured

Boost Natural

		Kaolin	Ash	Ecru	Umber	Coal	Colbalt	Coral	
				- Cario to		(A-2-7-12)			
				1					
160/320	6 mm								
160/160	6 mm								
120/278	6 mm	Matt							
120/240	9 mm								
120/120	6 mm								
120/120	9 mm	Matt + Grip							
75/150	9 mm								
60/120	9 mm	Matt + Grip							
75/75	9 mm								
37.5/75	9 mm								
60/60	9 mm	Matt	Matt	Matt	Matt	Matt			
30/60	9 mm	Matt	Matt	Matt	Matt	Matt			
Outdoor									
120/240	20 mm								
120/120	20 mm	Textured	Textured	Textured					
60/120	20 mm			- CALGO G					
90/90	20 mm								
		Textured	Textured	Textured					
60/60	20 mm	Textured	Textured	Textured					

Boost Stone

Tobacco	White	Pearl	Grey	Smoke	Tarmac	lvory	Cream	Clay	Taupe	Tobacco
1										
Matt										
Matt										
Matt										
Matt + Grip	Matt									
Matt										
Matt	Matt + Grip									
Matt										
Matt										
Matt										
Matt	Matt + Grip									
Textured	Textured		Textured	Textured	Textured		Textured	Textured		
Textured	Textured		Textured	Textured	Textured		Textured	Textured		
Textured										
Textured	Textured		Textured	Textured	Textured		Textured	Textured		

















Rectified White Body Ceramic







Aplomb Canvas Minidots 50/120 (8.5 mm)



Aplomb Denim Minidots
50/120 (8.5 mm)



Aplomb Cream Minidots 50/120 (8.5 mm)



Aplomb Lichen Minidots
50/120 (8.5 mm)



Aplomb White Minidots 50/120 (8.5 mm)




Aplomb Canvas Stripes 50/120 (8.5 mm)



Aplomb Denim Stripes 50/120 (8.5 mm)



Aplomb Cream Stripes 50/120 (8.5 mm)



55

Aplomb Lichen Stripes 50/120 (8.5 mm)



Aplomb White Stripes 50/120 (8.5 mm)

Rectified White Body Ceramic





Aplomb White Leaf (3 patterns) 50/120 (8.5 mm)



Aplomb Canvas Leaf (3 patterns) 50/120 (8.5 mm)



Aplomb Cream Leaf Lux 50/120 (8.5 mm)












Aplomb White Mesh

50/120 (8.5 mm)



Aplomb Fabric Dark 50/120 (8.5 mm)

(3 patterns)



Aplomb Canvas Flora 50/120 (8.5 mm)

Rectified White Body Ceramic



ARCH TEXTURES: Minidots and Stripes



Aplomb White Arch 32/32 (8.5 mm)



Aplomb Cream Arch 32/32 (8.5 mm)



Aplomb Canvas Arch 32/32 (8.5 mm)



Aplomb Lichen Arch 32/32 (8.5 mm)



Aplomb Denim Arch 32/32 (8.5 mm)


NET TEXTURES: Minidots



Aplomb White Net 30/30 (8.5 mm)



Aplomb Cream Net 30/30 (8.5 mm)



Aplomb Canvas Net 30/30 (8.5 mm)



Aplomb Lichen Net 30/30 (8.5 mm)



Aplomb Denim Net 30/30 (8.5 mm)

TRIANGLE TEXTURES: Minidots and Stripes



Aplomb White Triangle 31.5/30.5 (8.5 mm)



Aplomb Cream Triangle 31.5/30.5 (8.5 mm)




Aplomb Canvas Triangle 31.5/30.5 (8.5 mm)




Aplomb Lichen Triangle 31.5/30.5 (8.5 mm)




Aplomb Denim Triangle 31.5/30.5 (8.5 mm)



3D Wall Carve









3D Wall Carve

Rectified White Body Ceramic





3D Wall Carve Field White Matt 40/80 (8.5 mm)



3D Wall Carve Leaf White Matt 40/80 (8.5 mm)




3D Wall Carve Field Pearl Matt 40/80 (8.5 mm)




3D Wall Carve Leaf Pearl Matt 40/80 (8.5 mm)



3D Wall Carve Field Ivory Matt 40/80 (8.5 mm)



3D Wall Carve Leaf Ivory Matt 40/80 (8.5 mm)



3D Wall Carve Chisel White Matt 40/80 (8.5 mm)



3D Wall Carve Whittle White Matt 40/80 (8.5 mm)



3D Wall Carve Chisel Pearl Matt 40/80 (8.5 mm)



3D Wall Carve Whittle Pearl Matt 40/80 (8.5 mm)



3D Wall Carve Chisel Ivory Matt 40/80 (8.5 mm)



3D Wall Carve Whittle Ivory Matt 40/80 (8.5 mm)

3D Wall Carve

Rectified White Body Ceramic



3D Wall Carve Squares White Matt 40/80 (8.5 mm)

3D Wall Carve Sign White Matt 40/80 (8.5 mm)

3D Wall Carve Squares Pearl Matt 40/80 (8.5 mm)

3D Wall Carve Sign Pearl Matt 40/80 (8.5 mm)

3D Wall Carve Squares Ivory Matt 40/80 (8.5 mm)

3D Wall Carve Sign Ivory Matt 40/80 (8.5 mm)



3D Wall Design

Rectified White Body Ceramic





3D Diamond White Matt 40/80 (10 mm) VC03470



3D Dune White Matt 40/80 (10 mm) VC03469



3D Ribbon White Matt 40/80 (10 mm) 3DW1007



3D Angle White Matt 40/80 (10 mm) 3DW1006



3D Blade White Matt 40/80 (10 mm) 3DW1005



3D Wind White Matt 40/80 (10 mm) 3DW1009



3D Flash White Matt 40/80 (10 mm) 3DW1010



3D Wave White Gloss 40/80 (10 mm) 3DW1016



3D Stars White Matt 40/80 (10 mm) 3DW1011




3D Diamond Night Matt 40/80 (10 mm) 3DW1015



3D Dune Sand Matt 40/80 (10 mm) 3DW1004



Solid Sand Matt 40/80 (8.5 mm) 3DW1018



 Solid White Matt
 S

 40/80 (8.5 mm)
 4

 VC03468
 3


Solid Wall White Gloss 40/80 (8.5 mm) 3DW1019



3D Wave White Matt 30.5/56 (10.5 mm) 3DW1026




3D Ultra Blade White Matt 30.5/56 (10.5 mm) 3DW1025




Solid White Matt 30.5/56 (8.5 mm) 3DW1028



3D Flows White Matt 50/120 (10.5 mm) 3DW1021



3D Ultra Blade White Matt 50/120 (10.5 mm) 3DW1020



3D Line White Matt 50/120 (10.5 mm) 3DW1022



 Solid White Matt
 Solid

 50/120 (8.5 mm)
 50/12

 3DW1023
 3DW

Solid White Gloss 50/120 (8.5 mm) 3DW1024

71

SYMBOLS & TECHNICAL INFORMATION



Suitable for walls



Suitable for floors



Slip Resistance

Where possible we will indicate the slip resistance indicated by an 'R' rating, ranging from R9 (for indoor areas) to R12 (the highest value – recommended for external areas). If you require more technical details concerning the safety characteristics, please contact us directly.

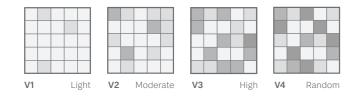


Frost Resistant

Tiles that have been classified as 'frost resistant' have been tested for cold conditions when using for external areas.

Shading

Products with the shading symbol (V1 - V4), indicates the range has a degree of shade variation from tile to tile (within the batch), characterised by a light to random finish to the surface.



Please Note

This literature is intended as a guide only.

Print cannot reproduce a true likeness of colour, tone or texture. Reference to a sample is essential.

Wear Grade - PEI Testing

Wear Grade 1

Floor coverings in areas that are walked on essentially with soft soled footwear or bare feet without scratching dirt (for example residential bathrooms and bedrooms without direct access from the outside).

Wear Grade 2

Floor coverings in areas that are walked on by soft soled or normal footwear with, at the most, occasional small amounts of scratching dirt (for example rooms in the living areas of homes but with the exception of kitchens, entrances, and other rooms which may have a lot of traffic). This does not apply to abnormal footwear, for example hobnailed boots.

Wear Grade 3

Floor coverings in areas that, with normal footwear, are walked on more often with small amounts of scratching dirt (for example residential kitchens, halls, corridors, balconies, loggias and terraces). This does not apply to abnormal footwear for example hobnailed boots.

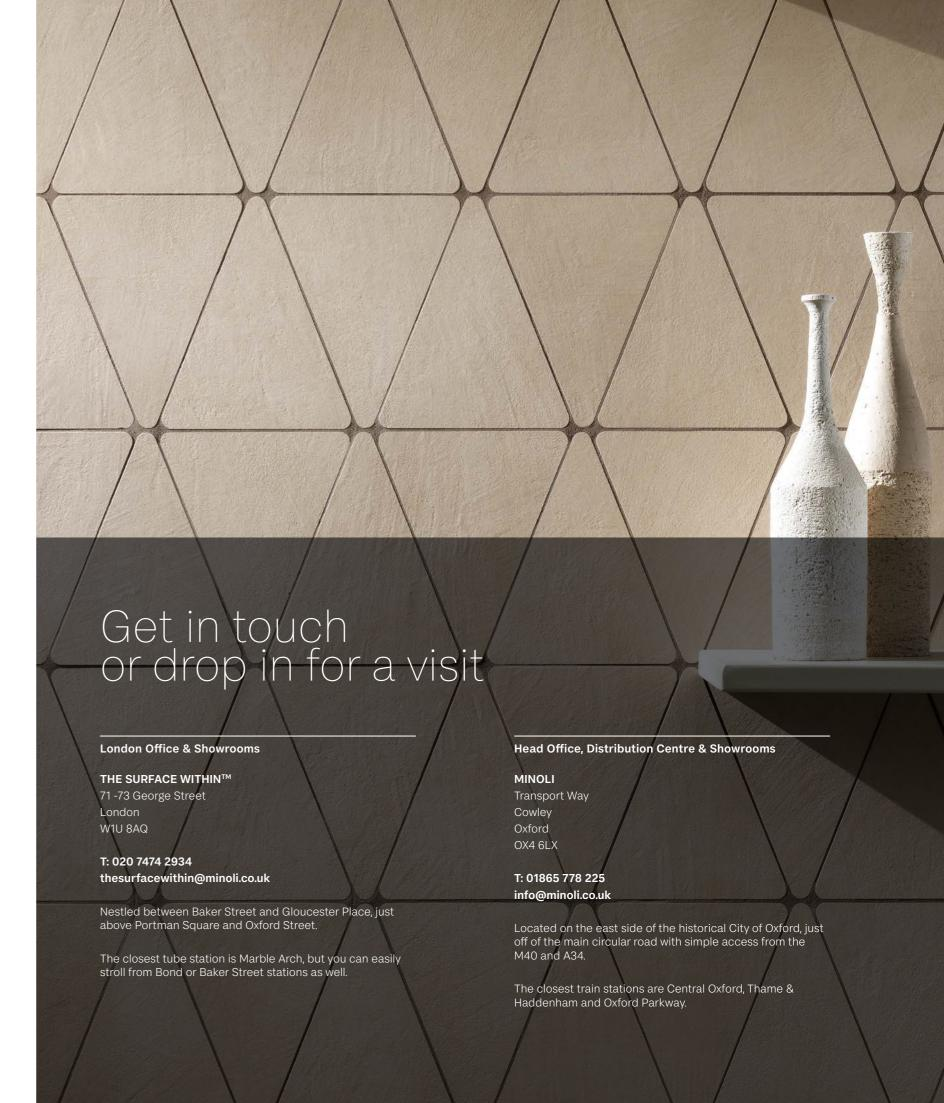
Wear Grade 4

Floor coverings in areas that are walked on by regular traffic with some scratching dirt so that the conditions are more severe than Class 3 (for example entrances, commercial kitchens, hotel, exhibition and sale rooms).

Wear Grade 5

Floor coverings in areas that are subject to severe pedestrian traffic over sustained periods with some scratching dirt, so that the conditions are the most severe for which glazed floor tiles may be suitable (for example public areas such as shopping centres, airport con-courses, hotel foyers, public walkways and industrial applications).

This classification is valid for the given applications in normal conditions. Consideration should be given to the footwear, type of traffic and cleaning methods expected and the floors should be adequately protected against scratching dirt at the entrances to building by interposing footwear cleaning devices.



It's not just about the tiles
Still run by the Minoli family today
We like to think clients value our approach to
sourcing the best ceramic and porcelain
Providing a truly personal service

